
LUXALON

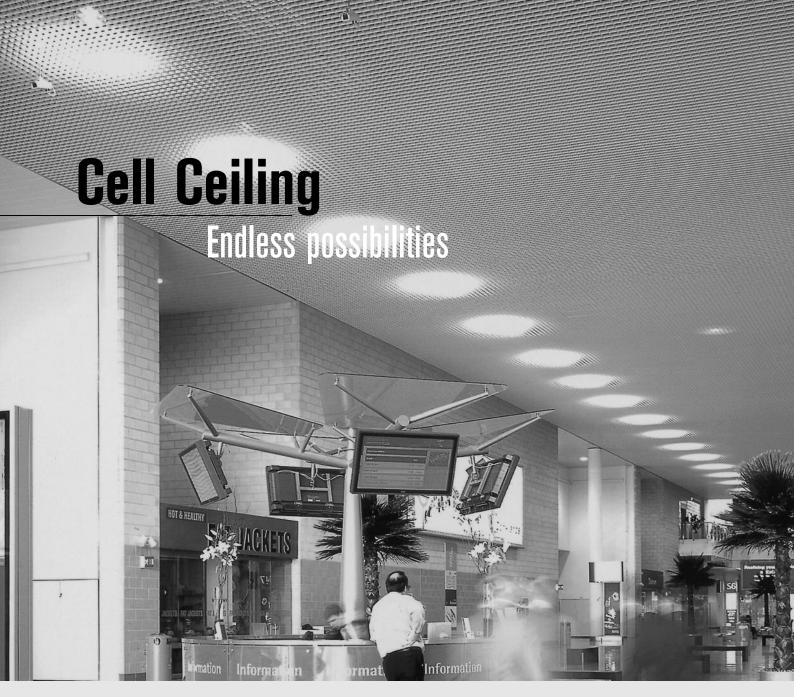
Cell Ceiling

Hunter Douglas Cell Ceilings enable architects to design an open ceiling with high-performance aluminium. With a wide variety of cells and patterns, these ceilings offer maximum freedom in design.



HunterDouglas

CEILINGS



DESIGN FLEXIBILITY

Cell Ceiling systems create a spacious appearance ideal for interior designs where open, light constructions are desired. They make it easy to create different modules in one ceiling and are ideal for very small plenum depths. Systems are available as sliding, hook-in, swing-down or tile. Modules vary from 17 x 17 mm to 200 x 300 mm. A wide range of colours and finishes are available, and special colours can be provided upon request.

DURABILITY

Manufactured from 0.35, 0.4, 0.5, or 0.6 mm thick prepainted aluminium coil, Cell Ceilings are finished with a polyester paint to provide a long, low-maintenance life. The coating is stove-enameled in a continuous coil-coating process to ensure uniform thickness and absolute adhesion.

EASY PLENUM ACCESS

The panels can be easily (de)mounted by hand, allowing for full interaction with systems and installation in the plenum.

FIRE BEHAVIOUR

All Luxalon® metal suspended ceilings are classified A2, s1, d0 according to EN 13501-1. Hunter Douglas Open Cell creates a ceiling through which large amounts of air and or smoke can be extracted, a distinct advantage in escape routes where the clearest visibility is required.



Our Open Cell Ceilings help define a space and create interesting shadows and lighting effects. Available in a range of sizes and colours, our Cell Ceilings provide a plenum mask that ensures creativity is the focal point.

We offer two Open Cell Ceilings:

- Cell tiles, a standard-sized product
- Cell systems, flexible and modular

CONTENT		Page
Tiles	Unigrid T15	2
Systems	Linagrid Cell 40 Cell 50E Cell 22 Cell 50 Combicell 22/50	4 5 6 7 8 9
Perimeter	Solutions	10
Material	Specifications	11

Innovative Products Make Innovative Projects









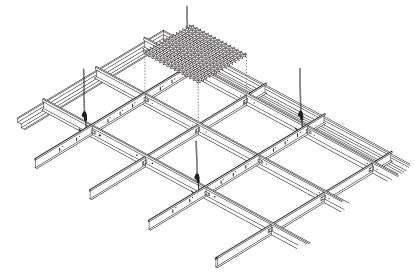
Unigrid

TILES

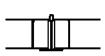
These square or rectangular tiles are available in four styles. Their small size and the available variety of types help give the ceiling a highly decorative aspect.

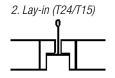
SUSPENSION

The 600 x 600 mm or 600 x 1200 mm tiles are laid on, laid in, or concealed on a T24 or T15 grid.











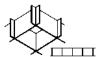
STYLE TYPES

Focal : the face is flat Wave : the face is undulating

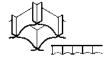
Crête : the face has an angular pattern Piquée : the face is flat, the strips are

perforated with vertical oblong

perforations



Type Focal

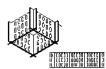


Type Wave

Heinht



Type Crête



Type Piquée

MODULES AND WEIGHT

Tiles are made from 0.6 mm thick aluminium strip.

Other modules and heights available.

WEIGHT (KG/M²)

Module

Module	20 x 20	25 x 25	30 x 30	40 x 40	50 x 50
Height 20	3.36	2.85	2.28	1.59	
Height 25		3.35	2.77	2.10	1.68

MODULES AND HEIGHTS (Availability)

The modules and style types are available in white, aluminium and black.

Other modules and heights available.

Module	Height
17 x 17	17
20 x 20	17
25 x 25	17
20 x 20	20
25 x 25	20
30 x 30	20
35 x 35	20
40 x 40	20
25 x 25	25
30 x 30	25
35 x 35	25
40 x 40	25


50 x 50	25
60 x 60	25
30 x 30	30
35 x 35	30
40 x 40	30
50 x 50	30
60 x 60	30
50 x 50	50
55 x 55	50
60 x 60	50
75 x 75	50
90 x 90	50
100 x 100	50

NUANO

Type Piquée with inclined profiles at 45°. These tiles create special decorative light effects.

Standard module 30 x 34 mm Height 20 mm

Other modules on request.

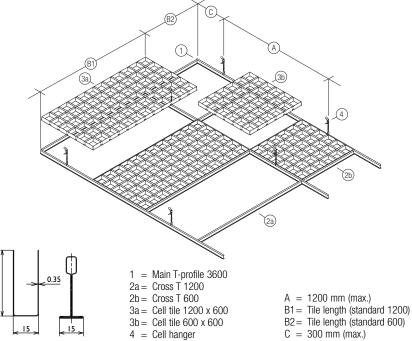


TILES

The T15 tiles are assembled from aluminium U-profiles.

SUSPENSION

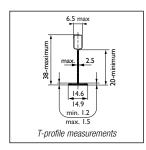
The 600 x 600 mm or 600 x 1200 mm tiles are laid in a T15 grid.

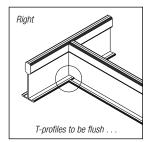


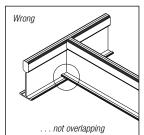
4 = Cell hanger

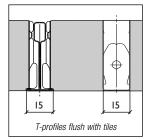
CONSTRUCTION DETAILS

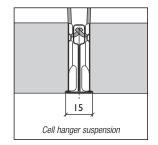
The standard L edge profile can be used

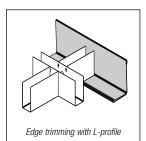




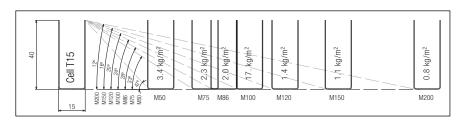








MODULES, WEIGHTS AND VIEWING ANGLE



MODULES AND HEIGHTS (Availability)

The panels are made from 0.35 mm thick aluminium strip.

Module	Height
50 x 50	40
75 x 75	40
86 x 86	40

100 x 100	40
120 x 120	40
150 x 150	40
200 x 200	40

MATERIAL REQUIREMENT PER M²

	Unit	Cell T15 Tile 1200 x 600	Cell T15 Tile 600 x 600
Cell T15 tiles	pcs	1.39	2.78
15 mm T-grid (non HD)	lm	2.50	3.34
Cell hangers	pcs	0.69	0.69

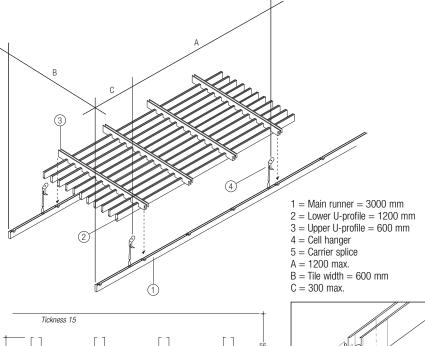
Linagrid

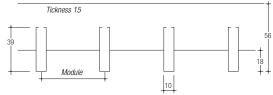
PANELS

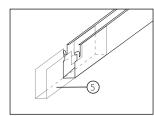
Linagrid panels (600 x 1200 mm) are pre-assembled from U-shaped aluminium profiles. These profiles are clipped into U-shaped supporting spacer profiles.

SUSPENSION

The panels are hung into the suspended U-shaped main runners, forming an economical, integrated linear grid ceiling.



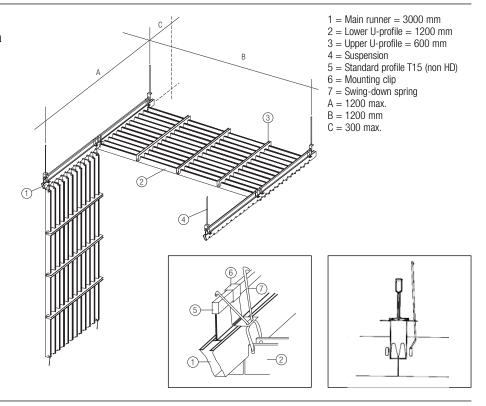




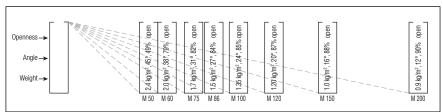
SWING DOWN SYSTEM

The Linagrid ceiling is also available in a swing-down version, which allows easy interaction with the plenum.

The standard range of edge profiles can be used. Adapter panels cannot swing down.



MODULES, WEIGHTS AND VIEWING ANGLE



MODULES AND HEIGHTS (Availability)

The panels are made from 0.4 mm thick aluminium strip.

Module	Height	
50 x 300	56	
60 x 300	56	
75 x 300	56	
80 x 300	56	

100 x 300	56
120 x 300	56
150 x 300	56
200 x 300	56

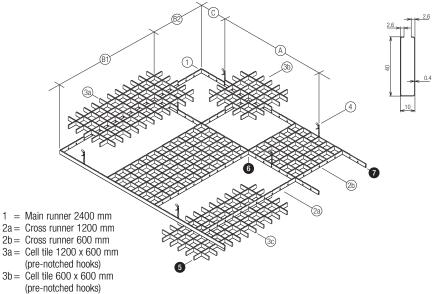
Cell 40

PANELS

Cell 40 panels are assembled from aluminium U-profiles to create an integrated system.

SUSPENSION

The 600 x 600 mm or 600 x 1200 mm panel sizes feature an integrated suspension system with main and cross runners made from the same profiles as the cell panel.



A = 1200 mm (max.)B1 = Tile length (standard 1200)

B2= Tile length (standard 600)

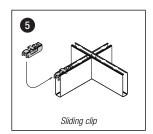
C = 300 mm (max.)

CONSTRUCTION DETAILS

The panel ends can be used in two different installation options:

- Integrated hooks that hook into main and cross runners.
- Clean cut ends accepting sliding clips.

These options can be combined in one ceiling.

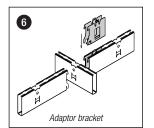


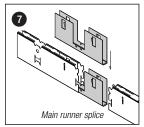
3c = Cell tile 1200 x 600

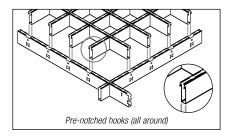
4 = Cell hanger

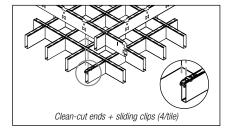
or 600 x 600 mm

(straight ends, for sliding clip)

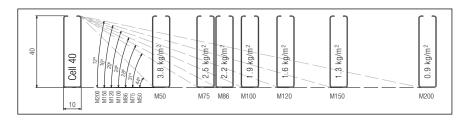








MODULES, WEIGHTS AND VIEWING ANGLE



MODULES AND HEIGHTS (Availability)

Tiles are made from 0.4 mm thick aluminium strip.

Module	Height
50 x 50	40
75 x 75	40
86 x 86	40

100 x 100	40
120 x 120	40
150 x 150	40
200 x 200	40

MATERIAL REQUIREMENT PER M²

Edge profile type and quantity is subject to individual project requirements.

* only for tiles with straight ends

	Unit	Cell 40 Tile 1200 x 600	Cell 40 Tile 600 x 600
Cell 40 tiles	pcs	1.39	2.78
Main Runners 2400	lm	0.83	1.67
Cross Runners 1200	lm	1.67	
Cross Runners 600	lm		1.67
Sliding Clips*	pcs	5.56	11.12
Splices	pcs	0.35	0.70
Cell Hangers	pcs	0.69	1.39

Cell 50E

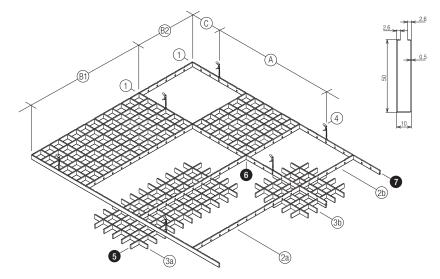
PANELS

Cell 50E panels are assembled from aluminium U-profiles. They create perfect detailing of the connecting U-profiles, which are designed to conceal uncoated edges.

SUSPENSION

The 600 x 600 mm and 600 x 1200 mm panels feature an integrated system with main and cross runners from the same profiles as the panels.

The panels are easily (de)mounted with the sliding clips.



1 = Main runner 2400 mm

2a = Cross runner 1200 mm

2b = Cross runner 600 mm

3a = Cell tile 1200 x 600 mm

3b = Cell tile 600 x 600 mm

4 = Cell hanger

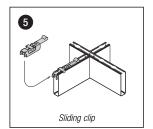
A = 1200 mm (max.)

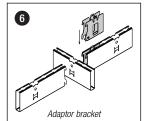
B1 = Tile length (standard 1200)

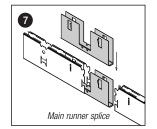
B2= Tile length (standard 600) C = 300 mm (max.)

CONSTRUCTION DETAILS

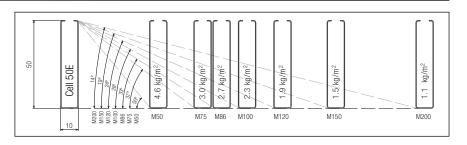
The standard range of edge profiles can be used.







MODULES, WEIGHTS AND **VIEWING ANGLES**



MODULES AND HEIGHTS (Availability)

Tiles are made from 0.4 mm thick aluminium strip.

Module	Height
50 x 50	50
75 x 75	50
86 x 86	50

100 x 100	50
120 x 120	50
150 x 150	50
200 x 200	50

MATERIAL REQUIREMENT PER M²

Unit	Cell 50E	Cell 50E
		Tile
	1200 X 600	600 x 600
pcs	1.39	2.78
lm	0.83	1.67
lm	1.67	
lm		1.67
pcs	5.56	11.12
pcs	0.35	0.70
pcs	0.69	1.39
	pcs Im Im Im pcs pcs	Tile 1200 x 600 pcs 1.39 lm 0.83 lm 1.67 lm pcs pcs 5.56 pcs 0.35

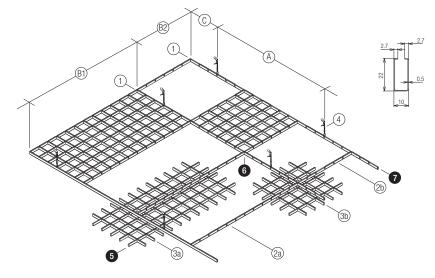
Cell 22

PANELS

Cell 22 panels are assembled from aluminium U-profiles and create perfect detailing of the connecting U-profiles, which are designed to conceal uncoated edges.

SUSPENSION

The 600 x 600 mm and 600 x 1200 mm panels feature an integrated system with main and cross runners from the same profiles as the panels. The panels are easily (de)mounted with the sliding clips.



1 = Main runner 2400 mm

2a = Cross runner 1200 mm

2b = Cross runner 600 mm

3a = Cell tile 1200 x 600 mm

3b = Cell tile 600 x 600 mm

4 = Cell hanger

A = 900 mm (max.)

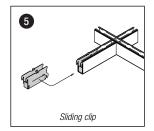
B1 = Tile length (standard 1200)

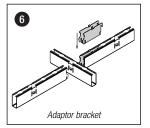
B2= Tile length (standard 600)

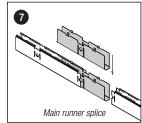
C = 300 mm (max.)

CONSTRUCTION DETAILS

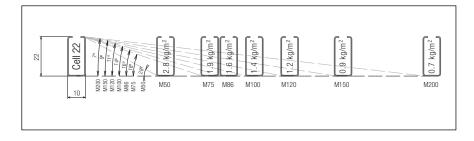
The standard range of edge profiles can be used.







MODULES, WEIGHTS AND VIEWING ANGLES



MODULES AND HEIGHTS (Availability)

Tiles are made from 0.5 mm thick aluminium strip.

Module	Height
50 x 50	22
75 x 75	22
86 x 86	22

100 x 100	22
120 x 120	22
150 x 150	22
200 x 200	22

MATERIAL REQUIREMENT PER M²

	Unit	Cell 22 Tile 1200 x 600	Cell 22 Tile 600 x 600
Cell 22 tiles	pcs	1.39	2.78
Main Runners 2400	lm	0.83	1.67
Cross Runners 1200	lm	1.67	
Cross Runners 600	lm		1.67
Sliding Clips	pcs	8.34	11.12
Splices	pcs	0.35	0.70
Cell Hangers	pcs	0.93	1.85

Cell 50

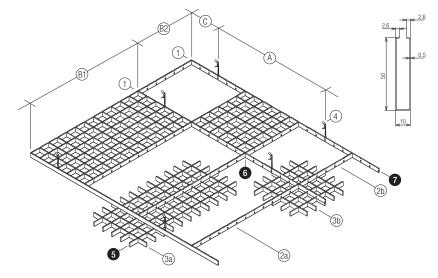
PANELS

Cell 50 panels are assembled from aluminium U-profiles and create perfect detailing of the connecting U-profiles, which are designed to conceal uncoated edges.

SUSPENSION

The 600 x 600 mm and 600 x 1200 mm panels feature an integrated system with main and cross runners from the same profiles as the panels.

The panels are easily (de)mounted with the sliding clips.



1 = Main runner 2400 mm

2a = Cross runner 1200 mm 2b = Cross runner 600 mm

3a = Cell tile 1200 x 600 mm

3b = Cell tile 600 x 600 mm

4 = Cell hanger

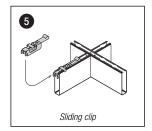
A = 1200 mm (max.)

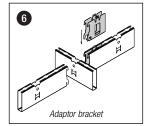
B1 = Tile length (standard 1200)

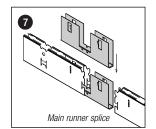
B2= Tile length (standard 600) C = 300 mm (max.)

CONSTRUCTION DETAILS

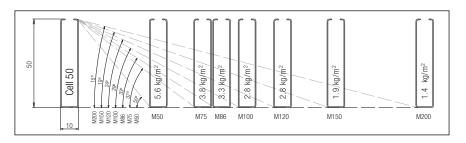
The standard range of edge profiles can be used.







MODULES, WEIGHTS AND **VIEWING ANGLES**



MODULES AND HEIGHTS (Availability)

Tiles are made from 0.5 mm thick aluminium strip.

Module	Height
50 x 50	50
75 x 75	50
86 x 86	50

100 x 100	50
120 x 120	50
150 x 150	50
200 x 200	50

MATERIAL REQUIREMENT PER M²

	Unit	Cell 50	Cell 50
		Tile	Tile
		1200 x 600	600 x 600
Cell 50 tiles	pcs	1.39	2.78
Main Runners 2400	lm	0.83	1.67
Cross Runners 1200	lm	1.67	
Cross Runners 600	lm		1.67
Sliding Clips/Brackets	pcs	5.56	11.12
Splices	pcs	0.35	0.70
Cell Hangers	pcs	0.69	1.39

Combicell

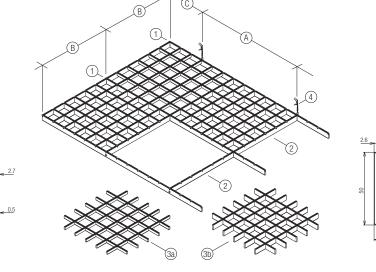
PANELS

Cell 22 and 50 types can be combined in one cell ceiling. This option can be used with different cell levels to create variation or to mark specific areas.

SUSPENSION

The 600 x 600 mm and 600 x 1200 mm panels feature an integrated system with main and cross runners from the same profiles as the Cell 50 panels.

The panels are easily (de)mounted with the sliding clips.



1 = Cell 50 main runner 2400 mm

2 = Cell 50 cross runner 600 mm

3a = Cell tile 22

3b = Cell tile 50

4 = Cell hanger

A = 1200 mm (max.) B = Tile length (standard 600 mm)

C = 300 mm (max.)

COMBINATIONS OF TILES WITH DIFFERENT MODULES

There are a limited number of possibilities for combining tiles with different modules in one Combicell ceiling.

Grid with profile module	Accepts tiles with modules
100 mm	100 and 50 mm
150 mm	150, 75, 50 mm
200 mm	200, 100, 50 mm

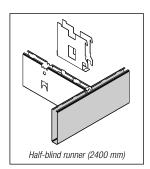
MATERIAL REQUIREMENT PER M²

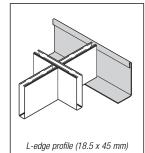
	Unit	Cell 50 Tiles 1200 x 600	Cell 50 Tiles 600 x 600	Cell 22 Tiles 1200 x 600	Cell 22 Tiles 600 x 600
Cell 50 or 22 tiles	pcs	1.39	2.78	1.39	2.78
Main Runners 2400	lm	0.83	1.67	0.83	1.67
Cross Runners 1200	lm	1.67		1.67	
Cross Runners 600	lm		1.67		1.67
Sliding Clips/Brackets	pcs	5.56	11.12	8.34	11.12
Splices	pcs	0.35	0.70	0.35	0.70
Cell Hangers	pcs	0.69	1.39	0.93	1.86

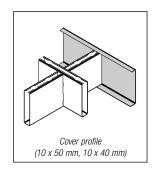
Perimeter

STANDARD PERIMETER OPTIONS

Cell 40, 50E and 50

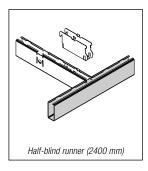


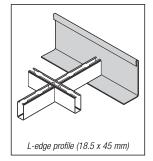


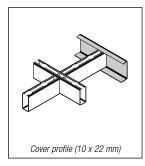


STANDARD PERIMETER OPTIONS

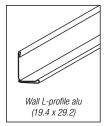
Cell 22

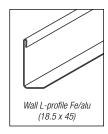


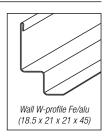




EDGE PROFILES







CELL DIMENSIONS

Standard dimensions are 600 x 600 mm and 600 x 1200 mm. Other sizes on request.

Material



We are dedicated to manufacturing sustainable products. Our paint and aluminium melting processes are considered to be an industry standard in terms of clean production processes. All of our aluminium products are 100% recyclable at the end of their lifecycle.

SPECIFICATIONS

- Base Material

Cell Ceiling systems are manufactured from aluminium alloy HD5050 or equal (according to EN 1396, and EN 13523 Series).

- Coating

The tough and durable 2-layer polyester finish in a nominal thickness of 20 microns is stove enameled in a continuous coil-coating process to ensure uniform coating thickness and absolute adhesion.

- Colour range

The standard Hunter Douglas interior colour range for Cell Ceiling systems includes a wide variety of colours and finishes. For more information, see our colour chart. Any other (RAL or NCS) colour is available upon request.

- Tolerances

As a member of the Technical Association of Industrial Metal Ceiling Manufacturers (TAIM), Hunter Douglas complies with tolerance criteria as specified in the TAIM Quality standards for metal ceilings.

- Fire Behaviour

Hunter Douglas metal suspended ceilings are classified A2, s1, d0 according to EN 13501-1, and therefore will not contribute to fires. Hunter Douglas Open Cell creates a ceiling through which large amounts of air and or smoke can be extracted, a distinct advantage in escape routes where the clearest visibility is required.

- Plenum Accessibility

Hunter Douglas Cell Ceiling systems allow for easy (de)mounting of the panels. The standard panels are easily lifted upwards and removed, allowing full access to systems and installations in the plenum. The minimum free space for comfortable (de)mounting is 130 mm. The swing-down systems allow for (de)mounting the panels downward, with the panels swinging and remaining suspended to allow for easy interaction with the plenum.

The sliding clips allow for (de)mounting of the panels from below for cases where there is no handling space in the plenum.

HUNTER DOUGLAS ARCHITECTURAL PRODUCTS

In the last 50 years, we've been fortunate enough to help turn countless innovative sketches into innovative buildings.







Architects, designers, investors and contractors from around the world have taken advantage of Hunter Douglas' unmatched product development, service and support. Chances are, you've seen more of Hunter Douglas than you think.

With major operation centres in Europe, North America, Latin America, Asia and Australia, we've contributed to thousands of high-profile projects, from retail and commercial facilities to major transit centres and government buildings.

Not only are the world's architects and designers our partners, they're our inspiration. They continue to raise the bar for excellence. We create products that help bring their visions to life: Window Coverings, Ceilings, Sun Control Systems and Façades.



Promoting sustainable forest management www.pefc.org



Hunter Douglas products and solutions are designed to improve indoor environmental quality and conserve energy, supporting built environments that are comfortable, healthy, productive, and sustainable.



Our paint and aluminium melting processes are considered to be one of the industry standards in terms of clean production processes. All aluminium products are 100% recyclable at the end of their lifecycle.

ARCHITECTURAL SERVICES

We support our business partners with a wide range of technical consulting and support services for architects, developers and installers. We assist architects and developers with recommendations regarding materials, shapes and dimensions and colours and finishes. We also help creating design proposals, visualisations and mounting drawings. Our services to installers range from providing detailed installation drawings and instructions to training installers and advising on the building site.



Innovative Products Make Innovative Projects

HunterDouglas

CEILINGS




HUNTER DOUGLAS is a publicly traded company with activities in more than 100 countries with over 150 companies.

The origin of our company goes back to 1919, in Düsseldorf, Germany. Throughout our history, we have introduced innovations that have shaped the industry, from the invention of the continuous aluminium caster, to the creation of the first aluminium Venetian Blinds, to the development of the latest high-quality building products.

Today we employ more than 16,500 people in our companies with major operation centres in Europe, North America, Latin America, Asia and Australia.

Learn More

- Contact our Sales office
- www.hunterdouglascontract.com



Belgium

Bulgaria

Czechia

France

Germany

Hungary

Norway

Poland


Portugal

Switzerland


Turkey

United Kingdom


Middle East



Tiles XL panel



Cell Stretch metal



Curved




Asia

Australia

Latin America

North America



Exterior

HUNTER DOUGLAS EUROPE B.V.

2, Piekstraat

P.O. Box 5072 - 3008 AB Rotterdam

The Netherlands

Tel. +31 (0)10 - 4869911

Fax +31 (0)10 - 4847910

www.hunterdouglascontract.com

HunterDouglas